



LEWA

LEWA Micrometering pumps

with diaphragm technology for laboratories, test centers and production.





LEWA offers a comprehensive line of micro-metering pumps with diaphragm technology for metering fluids in laboratories and test centers.

This includes solenoid-driven diaphragm metering pumps covering an extensive range of applications with four different solenoid power sizes. The motorized FC micrometering pumps put the finishing touch on our portfolio. All of the models are capable of a wide variety of tasks. Development of this product line is driven by close collaboration with users.

LEWA diaphragm pumps for the smallest metered flows. The advantages at a glance.

1



2



3



High pressure levels

The micro-metering pumps can be used at pressure levels up to 560 bar. This is made possible by the hydraulic actuation of the diaphragm pump heads.

Leak-proof and reliable

The pump is hermetically sealed by the diaphragm's static seal, making it incredibly reliable. The metal diaphragm is absolutely impervious to leaks caused by diffusion, completely eliminating the chance of leaks from pumped fluid or hydraulic oil.

Precise

Drive units free of backlash with a precise stroke length setting, optimized valves and hydraulically actuated metal diaphragms ensure maximum metering accuracy.

4



5



6



Reliable

The pumps are designed for continuous operation. Hydraulic actuation allows our metal diaphragms to achieve an outstanding service life. The same applies to the displacement pistons running under optimal lubricating conditions in the hydraulic oil.

Resistant materials

All parts in contact with fluid are made of high-quality stainless steel or nickel alloys. This ensures the best resistance to all fluids used in laboratory settings and a long service life.

Global service

LEWA is a global company. Spare parts and service are quickly available throughout the world.

Application examples in laboratories and test centers.



Oil and gas industry

Metering corrosion inhibitors and anti-foaming agents



Gas odorization

Metering mercaptan or THT for adding an odor to gas



Refineries

Metering DMDS for fuel reforming



Chemical industry

Metering for high-pressure hydrogenation, high-pressure synthesis and polymerization



Plastics

Metering of binders and peroxides



Petrochemicals

Metering of conductivity enhancers



Personal care

Metering of fragrances in creme production



Pharmaceuticals and biotechnology

Metering of buffer solutions for chromatography



Energy utilities

Metering of oxygen binders

LEWA micro-metering pumps with solenoid actuator.

LEWA solenoid-driven diaphragm metering pumps from the MAH/MBH and MLM series cover a comprehensive range of applications with four different solenoid power sizes.

Control systems specifically developed for this line permit adaptation to a wide variety of different tasks. They are installed in test center systems or laboratory rigs. Integration into higher-level process control systems is easy to implement.



Advantages

Maximum metering accuracy (at constant basic conditions: +/- 1%)

Extremely wide control range up to 1:1000 for maximum metering flexibility

Unique, high-performance stroke solenoids tried and tested for more than 30 years

Simple operation

Absolutely odor-tight and free of leaks

Absolutely dry-run safe for maximum process safety

Ideal for clean, hazardous, toxic and viscous (max. 50 cp) fluids

Metering flow setting from 0 to the maximum using two control variables:

- Using the stroke length with finely scaled handwheel
- MAH/MBH and MLM series: Using the stroke frequency by means of a control system set up separately (MSG)

Compliance with typical standards such as DVGW G280

Maximum reliability and availability even after operating errors or in extreme operating states (such as high inlet pressure, closed discharge or suction line)

Low-maintenance and low-wear (we recommend routine maintenance 1x per year)

Minimum life cycle costs thanks to high energy efficiency, low maintenance costs and extremely long service life of diaphragm and process valves

Additional advantages of the MAH/MBH series:

Precision valves made of ceramics and ruby for outstanding leak tightness and wear resistance

Pump heads can be heated and cooled

Pump heads can be sterilized

Easy to put into operation thanks to self-venting hydraulic system

Low-noise operation thanks to integrated damping system

Options:

- Complementary control systems (MSG) for Ex or non-Ex zone
- Complementary flow meters available
- Sandwich diaphragm with diaphragm monitoring (only MLM)
- Special valves, e.g. oxide-ceramics for valve seat and ball
- Special materials, such as Hastelloy



MSG control system for micro-metering pumps with solenoid actuator.



MSG solenoid-driven pump control system

Inexpensive solution specifically developed for the MAH/MBH and MLM series

Can be used as internal and external control system:

- The drive solenoid is controlled by the integrated stroke frequency generator with linear setting characteristic curve
- An external standard analog signal from 0 or 4 to 20 mA is used for control
- Passive external pulses are used for control

Stroke length setting with linear characteristic curve enables customized optimization of stroke volume and stroke frequency

The external inputs enable integration of the pumps into higher-level control loops or proportional coupling with external reference variables. The stroke length setting is then used as an additional ratio setter

Optionally for switch panel-mounting, workbench housing or as plug-in unit for 19" installation frame

LEWA FC micro-metering pumps.

The FC micro-metering pump was developed specifically for laboratories and test centers.

The motorized pump meets the highest demands for accuracy, reproducibility, cleanliness and adjustment range. Multiple pump heads and drives can also be combined as desired to form multiplex pumps.

FC series performance data					
Discharge	Piston pump head: max. 160 bar				
pressure	Diaphragm pump head: max. 400 bar				
Flour rate	Piston pump head: 0 to 65 l/h				
Flow rate	Diaphragm pump head: 0 to 1.5 l/h				



Advantages

High metering accuracy of +/- 1%

Beneficial drive unit kinematics (cam and spring drive) for the smallest metered flows

Wider adjustment range with consistently high efficiency and rigid compression curve

Control system and monitoring electronics tuned to the respective application

Accurately operating drive units with an electric drive and a plunger spring return that is friction-locking and absolutely free of play

Oil lubrication of all moving parts, with protection from severe weather and splash water Low-noise, ideal for laboratory work

Can be sterilized

Pressure relief valve integrated into the diaphragm design

Superior metal diaphragm technology, hermetically sealed and resistant to excess pressure

Dry-run safe and featuring diaphragm design free of dynamic seals



Pump heads				
Туре	Pressure	Flow rate	Temperature	Viscosity
M213	400 bar	0 - 1.5 l/h	-30/+120 °C	50 mPa·s
K110	160 bar	0 - 65 l/h	-70/+400 °C	1,000 mPa·s

Options:

Available with piston or diaphragm design

Multiplex capability

As a single drive unit or multiplex drive unit with space-saving vertically attached motor

Multiplex drive units with identical output can be combined

(for pulsation reduction or recipe metering, for example)

Ex-protected design

Heating/cooling jacket

Special coatings

Complete control system/regulation product line, suitable for PLC integration

Assortment of material and valve variants

Electrical and pneumatic stroke adjustment

Comprehensive documentation, testing protocols, pressure samples, pump diagrams and approvals

Accessories and technical data.

Accessories for micro-metering pumps

- Filter with gas trap
 - Ideal for metered flows of up to 2 l/h
 - Separates out suction-side contaminants and gas
- Pressure retaining valves with startup venting (for MAH/MBH)
 - Prevents excessive pumping
 - Enables venting of the pump head during startup
 - Required if the operating pressure is 1 bar above the suction pressure
- KMM1 micro flow meter for measuring flow rate

MAH, MAH Ex, MBH Ex technical data

Pump type		МАН 3	МАН 3 Ех	MAH 4	MAH 4 Ex	MAH 5	MAH 5 Ex	MAH 8	MAH 8 Ex	MBH 8 Ex	MBH 10 Ex
Metered flow	Q [l/h]	0	to 0.2	0	to 0.25	0	to 0.6	0	to 1.6	0 to 1.7	0 to 2.4
Operating pressure	p _D min [bar]		1.0		1.0		1.0		1.0	1.0	1.0
	p _D max [bar]	50	30	25	16	16	10	6	4	50	40
Intake pressure	p _s min [bar abs.]		1.0		1.0		1.0		1.0	1.0	1.0
	p _s max [bar]		25		16	15	9	5	3	20	20
Stroke volume (can be set using handwheel)	[ml]	0 to	o 0.022	0 to	o 0.042	0 t	o 0.063	0 t	o 0.160	0 to 0.251	0 to 0.392
Stroke frequency (controlled externally)	[rpm]	0 to 185			0 to 130	0 to 130					
Metering accuracy at co basic conditions	nstant				+/- 0.5	5 to 1%	-			+/- 1%	+/- 1%

Material in contact with fluid	For material variants	Stainless steel	Hastelloy	Stainless steel	Stainless steel
Diaphragm body		316/316L	2.4610	316/316L	
Diaphragm		1.4401 K	3.4610 K	1.4401K	_
Valve seats		Al ₂ O ₃	Al ₂ O ₃	316/316L	_
Valve balls		Ruby (Al ₂ O ₃)	Ruby (Al ₂ O ₃)	OK1	OK1
Valve seals		PTFE, filled	PTFE, filled	PTFE, filled	PTFE, filled
Valve springs (only as needed)		316/316L	2.4610	316/316L	_
Temperature limits	Fluid temperature	+10 to	+10 to +80 °C	+10 to +80 °C	
	Heating medium temperature	+100	+100 °C max	+100 °C max	
	Sterilization temperature	+150 °C		_	
	Suction/discharge side	ISO 22	ISO 228 G 3/8	ISO 228 G 3/8	
Connections	Heating/Cooling	ISO 22	ISO 228 G 1/8	ISO 228 G 1/8	
Degree of protection		IP	55	IP 55	IP 55
Ex protection class		II 2G c l	IIC T1-T4	II 2G c IIC T1-T4	II 2G c IIC T1-T4
Dimensions	H x W x D [mm]	270 x 1	510x156x165	510x156x165	
Weights		MAH 3 (Ex): 4.0; MAH 4 (Ex); N	20 - 22	20 - 22	
Associated control system		Туре		_	

Installation dimensions

L in mm	W in mm	ΔW in mm	H in mm
102	70	110	260
102	80	120	260
102	80	120	260
102	80	120	260
155	120	195	510
155	120	195	510
	102 102 102 102 102 155	102 70 102 80 102 80 102 80 155 120	102 70 110 102 80 120 102 80 120 102 80 120 155 120 195

MLM Ex technical data

Pump type				MLM 15 Ex	MLM 40 Ex		
			Head type	M210	M210		
Piston diameter	Adjustable stroke volume	Metered flow *1 at max. 90 strokes/min	Material *3	3/3L/4	3/3L/4		
[mm]	[ml]	Q _{theor} [l/h]		Operating pressu	Operating pressure p _D max [bar]*2		
3	0-0.106	0-0.57		212	560		
5	0-0.294	0-1.59		76	205		
8	0-0.754	0-4.07		30	80		
10	0-1.18	0-6.36		19	51		
12	0-1.70	0-9.16	_	13	35		
16	0-3.02	0-16.3		7.5	20		
20	0-4.71	0-25.4		_	13		
25	0-7.36	0-39.7	_		8.2		
30	0-10.6	0-55.0		_	5.7		
Degree of protection				IP	55		
Ex protection class				II 2G c IIC T1-T4	II 2G c IIC T1-T4		
H x W x D dimensions [mm	1]			230 x 290 x 326	230 x 290 x 394		
Weights [kg]				23-25	23-32		

- $\begin{tabular}{ll} *1 & Q_{theor} consisting of stroke volume x stroke frequency \\ Q_{eff} is provided in the design data sheet \\ \end{tabular}$
- *2 Standard pump head connections: Internal thread in accordance with DIN or NPT On request: Flange in accordance with DIN, IG, ANSI or BS, dairy pipe fittings or other
- *3 Available material variants:

 3 = CrNiMo 18/10/2 stainless steel

 3L = food-safe design

 4 = Hastelloy C

 Additional materials on request, such as tantalum, nickel, Hastelloy B, titanium

MLM 15 Ex and MLM 40 Ex installation dimensions

	L in mm	W in mm	H in mm	
Size 3	450	140	260	
Size 20	450	180	260	

Control systems

Control system		MSG 60	Isolating switch unit	Thermistor triggering device
Connection value		230V AC/17 VA 115V AC/17 VA	20 - 250V UC/3W	24 - 240V UCw/2W
Control circuit	Digital input	Floating contact or optocoupler Infeed voltage: 8V DC Current load: 8 mA	Intrinsically safe for MLM proximity switch [Ex ia Ga] IIC [Ex ia Da] IIIC	Infeed for MLM40 thermistor [Ex] II (2) G [Ex] II (2) GD
	Analog input (12-bit resolution)	0/4 - 20 mA Input resistance: 125 ohms	TÜV 04 ATEX 2553	PTB 01 ATEX 3218
	MLM proximity switch	Infeed voltage: approx. 15V DC	Max. infeed voltage: 9.6V DC Max. infeed current: 11 mA	Max. infeed voltage: 2V DC Max. infeed current: 1 mA
	MLM40 PTC sensor			
Output	Power output for solenoid-driven pump	196V DC (at supply of 230V AC) 98V DC (at supply of 115V AC) 24V DC (at supply of 24V DC)	(internally for MSG 60)	(internally for MSG 60)
Temperature range		0 to +60 °C (non-condensing)	-20 to +70 °C (non-condensing)	-20 to +60 °C (non-condensing)
Design		100 x 160 mm Eurocard; 3 RU	104 x 18 x 110 mm attached enclosure	104 x 22.5 x 110 mm attached enclosure
Housing H x W x D	19" assembly rack 3 RU, 84 HP	132.5 x 483 x 240 mm	Installed into 19" assembly rack	Installed into 19" assembly rack
	Workbench housing	140 x 170 x 240 mm		_
	CC5000 wall housing	237 x 207 x 236 mm	Installed into CC5000 wall housing	_
	CC7000 wall housing	237 x 354 x 236 mm	Installed into CC7000 wall housing	Installed into CC7000 wall housing

FC series performance overview

Standard piston diameter [mm] $Q_{_{theor}}[l/h]~^{*1}$ Theoretical metered flow for each pump head at maximum stroke length and stroke frequency n [rpm] *2

Permitted operating pressure of available standard pump heads p [bar of excess pressure] *5

					Type Type *4	Piston pump heads K 110/K 111	Diaphragm pump heads
	n = 26	n = 52	n = 80	n = 160	Material *3	2, 3, 3L	3, 4
3	0.110	0.220	0.339	0.678		160	400
5	0.306	0.612	0.942	1.885		160	375
8	0.784	1.568	2.413	4.825		160	_
10	1.225	2.450	3.770	7.540		102	_
12	1.764	3.528	5.429	10.86		71	_
16	3.136	6.27	9.65	19.30		40	_
20	4.901	9.80	15.08	30.16		25	_
25	7.65	15.31	23.56	47.12		16	
30	11.03	22.05	33.93	67.86		11	_

^{*1} Q_{theor} consisting of stroke volume x stroke frequency Q_{eff} is listed on the specification sheet For multiplex pumps, multiply the total metered flow by the number of pump heads to determine the value

- *3 2 = 13% Cr steel; 3 = CrNiMo 18/10/2 stainless steel
 3L = food-safe design; 4 = Hastelloy C
 Additional materials on request, such as tantalum, nickel, titanium, Hastelloy B, PTFE carbon
- *4 Standard pump head connections: Internal thread in accordance with DIN and NPT On request: Flange in accordance with DIN, ANSI or BS, dairy pipe fittings or other
- *5 Permitted inlet pressure on request

Installation dimensions

	L in mm	W in mm	ΔW in mm	H in mm
FC size 1	375	164	120	400
FC size 3	375	325	297	403

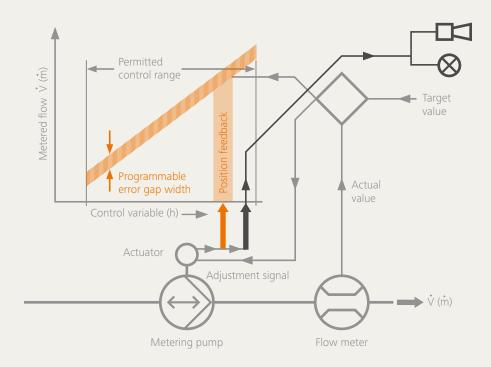
^{*2} Stroke frequencies available at 50 Hz: n = 26, 43, 52, 80, 143, 160 rpm

Integration into systems.

LEWA also offers solutions that go beyond individual micro-metering pumps.

We have been building customized metering systems for decades. Our service ranges from engineering to commissioning – including individualized system control, process display, production data acquisition and external interfacing to the process control system.

We guarantee optimal implementation of your requirements thanks to our knowledge and skills in smart process control and the control and regulation technology it requires. Professional input into the selection and combination of the system components and their features provide the foundation.



LEWA metering systems for laboratories and test centers offer you:

Design according to customer requirements

Safe LEWA micro-metering pumps with metal diaphragm free of leaks

With or without Ex protection

Long-term metering accuracy better than +/- 0.5%

Measurement of effective metered flow

Regulation of the metered flow in a closed control loop

Controller for LEWA smart control

Automatic stabilization of fluctuating operating conditions

Automatic fault reporting

Integration into higher-level process control systems

Creating Fluid Solutions. For more value created.



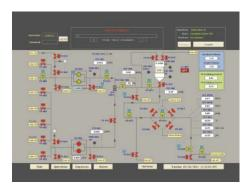
Technical consulting



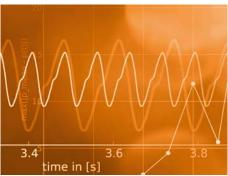
Fluid and process engineering tests



Lifecycle concepts and energy optimization



Process automation



Pulsation studies and pipeline calculations



System layout and integration



Creative development and refinements



Commissioning and maintenance service



Spare part and service concepts

Creating Fluid Solutions.

Driven by our commitment, our trendsetting products and innovative technologies have set benchmarks for diaphragm pumps and metering systems for over 70 years. We solve complex tasks from a single source. That ranges from custom pump design, basic and system engineering, global project management, and pretesting to commissioning and maintenance on site. Our consistent drive always to develop the best solutions for the customer provides you with a competitive advantage and visible added value.

30 en, 02.2022. Subject to change without notice. Lavout and origin: Ge

Your local rep	resentative:		

LEWA GmbH Ulmer Str. 10 71229 Leonberg Germany